MasterSeries® Type W/WZ

Extended Lay Length N- and Z-pattern
Backflow Preventers for Retrofit Applications

The same quality and reliability of FEBCO MasterSeries, but with new lay lengths that allow drop-in replacement of older valves.

• Investment-cast stainless steel internal components for extended valve life and reduced maintenance

• Superior check design to reduce pressure loss


• Captured springs for easy check maintenance

 Type II bypass detectors for faster testing, lower head loss, and easier maintenance

 W/WZ models available from 4" to 10"

Investment-cast stainless steel check with captured spring





Drop-in Replacements

Put Some Armor On It

ArmorTek® advanced coating system

is a patented, three-pronged approach to corrosion protection. Each layer is field-tested and proven to slow the spread of corrosion while prohibiting the growth of the bacteria that can cause MIC and limiting tubercles that can clog or foul downstream equipment.

1: Anticorrosion primer

2: Microbial inhibitor

3: Robust topcoat

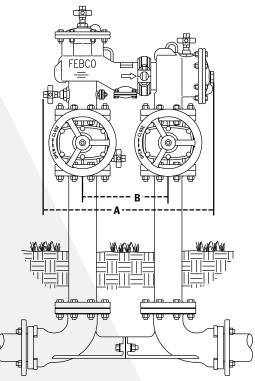




Dimensions

Below are the nominal lay lengths for Model LF870W/WZ, sizes 4" to 10". Allowances must be made for normal manufacturing tolerances. Visit watts.com to download installation instructions, or contact your local FEBCO representative for more information.

Model LF870W Standard N-pattern Orientation

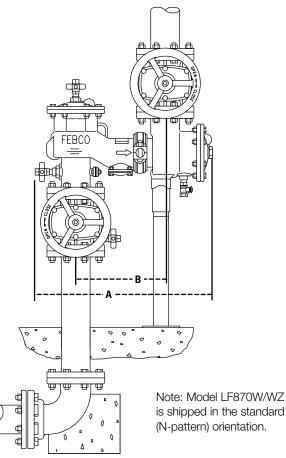


Assemblies 4" to 10" available in the following models.

TYPE	N PATTERN	Z PATTERN	
Double Check Assembly	LF870W	LF870WZ	
Double Check Detector Assembly	LF876W	LF876WZ	
Reduced Pressure Zone Assembly	LF880W	LF880WZ	
Reduced Pressure Detector Assembly	LF886W	LF886WZ	

Models LF880W/WZ and LF886W/WZ include a flood sensor on the relief valve for flood detection. (Add-on connection kit required for sensor activation.) When excessive discharge occurs, the sensor energizes a relay signaling flood detection and triggers real-time notification of potential flood conditions. Compatible with BMS and cellular network communication.

Model LF870WZ Vertical Z-pattern Orientation



SIZE	ZE DIMENSIONS									
	A (W)		A (Z)		B (W)		B (Z)			
in.	in.	mm	in.	mm	in.	mm	in.	mm		
4	323/16	818	3213/16	833	185/16	465	18 ¹⁵ ⁄16	481		
6	3415/16	887	371/4	946	18 ¹ / ₁₆	475	21	533		
8	48	1219	495/16	1253	29	737	305/16	770		
10	501/16	1272	51%	1304	29	737	305/16	533		

For full weights and dimensions, go to Watts.com.



A WATTS Brand

USA: T: (800) 767-1234 • FEBCOonline.com
Canada: T: (888) 208-8927 • FEBCOonline.ca
Latin America: T: (52) 55-4122-0138 • FEBCOonline.com